

WORKS COMPLETED THIS WEEK



Building A

- Service Cutout (LGF Rooms)
- Prime and First Coat of Paint (LGF Tunnel Walls)
- Installation of Glazing (Community Gym & Coaches/Media Boxes)
- Cladding & Internal Sheeting (Coaches/Media Boxes and Tenancy)
- Face brick (Tenancy Area)
- Commence Roof Sheeting (Upper Floor Roof)
- Install Handrail Along (Western Front Grandstand)
- Install Stadium Seating (North of Central Tunnel)

Building B

- Ceiling Soffit Cladding (LGF Pool Aquatic Space)
- Installation of FC Sheeting to Hot/Cold Pool Surrounds
- Installation of Wall Framing to North and North-East Hot/Cold Tub Walls
- Installation of PVC Waterproofing Angles and Waterproof works behind Villaboard
- Fit off of Services Walls & Floors (LGF Pour 1 and GF Pour 1 Areas)
- Fit off Doors (LGF Pour 1 and LGF Pour 2 Area)
- Paint Wet Area Doors (LGF Pour 1 and LGF Pour 2 Area)
- Grinding to Slab and Floor Topping (GF Pour 1 and GF Pour 3)
- Ceiling Framing (GF Pour 3)
- Paint Final Coat (Western Elevation Soffit)

WORKS PLANNED NEXT WEEK



Building A

- Floor Preparation & Vinyl Installation (LGF Areas)
- Installation of Strip Drains & Floor Wastes (LGF Areas)
- Installation of Screed (LGF Wet Areas)
- Installation of Doors (LGF Areas)
- Internal Sheeting, Setting and Sanding (Coaches Box/ Media Box & Tenancy Area)
- Installation of Glazing (Tenancy Area)
- Internal and External Framing to Kitchen (Upper Floor Pour 4)
- Services Rough in (Upper Floor Pour 4 Kitchen)
- Installation of Sarking (Upper Floor Pour 4 Kitchen)
- Installation of Handrails (Seating Plats)
- Installation of Stadium Seating (Seating Plats)

Building B


- Fit out of Finishes within Aquatic Pool
- Tiling to Basins & Skirtings (LGF)
- Installation of Toilet Partitions (LGF)
- Grinding to Slab and Floor Topping (GF Pour 1)
- Service Fit off to Ceilings & Walls (GF Pour 1 and LGF Pour 2)
- Waterproofing to Wet Area Floors (GF Pour 2)
- Setting and Sanding Walls (LGF Pour 3 and GF Pour 3)
- Ceiling Framing (LGF Pour 3 and GF Pour 3)






Building A









Building A – Brickwork (Tenancy Area)





Building A – Sub framing (Tenancy Area)






Building A – Roof Handrail Installation





Building A – Completion of Roof Insulation





Building A – Roof Sheet Installation





Building A – Framing (Tenancy Area)






Building A – Internal and External Sheeting (Media & Coaches Boxes)

KANE



Building A – Internal and External Sheeting (Media & Coaches Boxes)





Building A – Installation of Windows (LGF Gym)






Building A – Handrail Installation (Seating Plats)





Building A – Installation of Grandstand Seating





Building A – Installation of Grandstand Seating






Backfilling of Meeting Place Area





Building B – Sheeting and Setting Walls (GF Pour 3)






Building B – Sheeting and Setting Walls (GF Meeting Room)

KANE



Building B – Sheeting and Setting Walls (GF Boardroom)





Building B – Ceiling Framing (GF Pour 3)





Building B – Low Level & High-Level Window Installation (GF Pour 3)





Building B – Western Elevation (GF Pour 1 Painting)





Building B – Western Elevation (GF Pour 2 Painting)





Building B – Ceiling Sheeting (GF Pour 2)





Building B – Installation of Acoustic Wall Panelling (LGF Theatre Room)





Building B – Installation of Carpet Tiles (LGF Pour 1)